


### **OUTLINE**

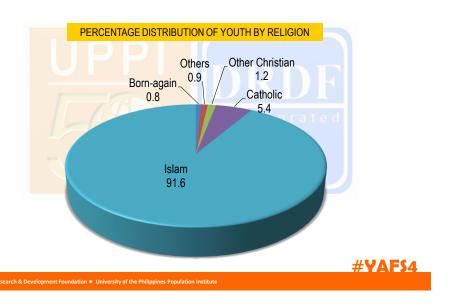
### Part 2

- Background characteristics of the youth
- Media exposure
- Nonsexual risk behaviors
- Summary

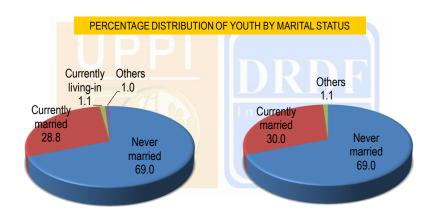
**#YAFS4** 



### More than 9 in 10 ARMM youth are Muslims



### Majority of ARMM youth have never been married



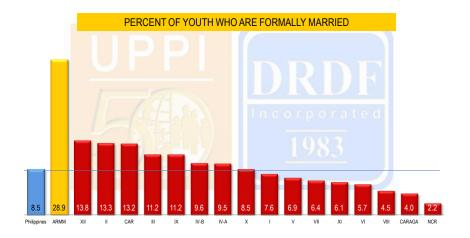
ARMM (All Respondents)

ARMM (Muslims only)

#YAF\$4

Demographic Research & Development Foundation • University of the Philippines Population Institute

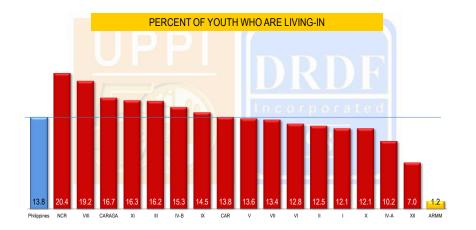
# Proportion of youth who are formally married is highest in ARMM



Demographic Research & Development Foundation • University of the Philippines Population Institute

**#YAF\$4** 

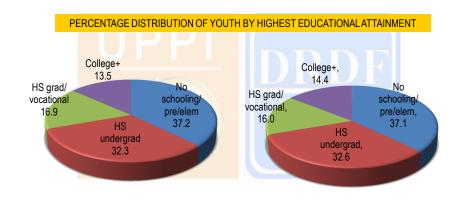
## Proportion of ARMM youth who are living-in is lowest in the country



**#YAFS4** 

Demographic Research & Development Foundation • University of the Philippines Population Institute

## More than 1 in 3 ARMM youth have no schooling or at most reached the elementary level



ARMM (ALL Respondents)

ARMM (MUSLIMS ONLY)

**#YAF\$4** 

### Early school leaving as a risk behavior

- Early school leaving is an obstacle to economic growth and employment.
- At the macro level, it hampers productivity and competitiveness, and fuels poverty and social exclusion.
- At the individual level, young people who leave education and training prematurely are bound to lack skills and qualifications, and to face serious, persistent problems on the labor market

Source: http://ec.europa.eu/europe2020/pdf/themes/29\_early\_school\_leaving.pdf

**#YAFS4** 

Demographic Research & Development Foundation • University of the Philippines Population Institute

### Early school leaving

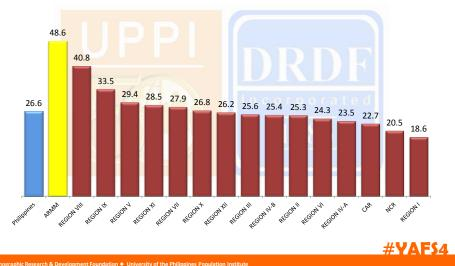
- We define as those who left school with:
  - elementary education
  - high school undergraduate education

### Plus those who:

never went to school

#YAF\$4

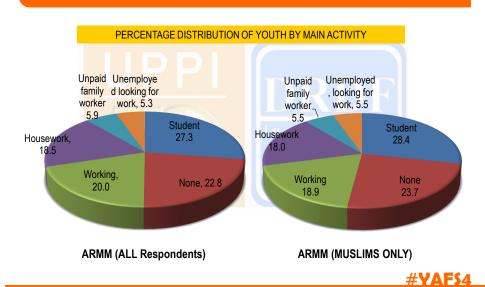
The highest percentage of early school leavers are observed in ARMM and Region VIII, the lowest in Region I and NCR.



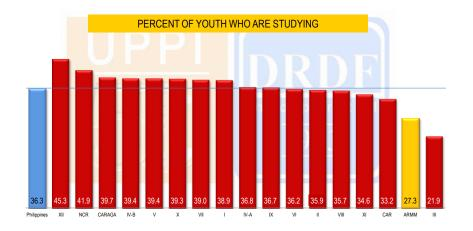
Demographic Research & Development Foundation 

University of the Philippines Population Institute

### More than 1 in every 4 ARMM youth are students



# Proportion of youth who are studying in ARMM is 2<sup>nd</sup> lowest in the country



#YAF\$4

Demographic Research & Development Foundation 

University of the Philippines Population Institute

Output

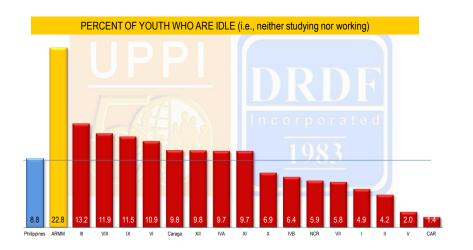
Demographic Research & Development Foundation

### Proportion of working youth is 2<sup>nd</sup> lowest in ARMM



**#YAFS4** 

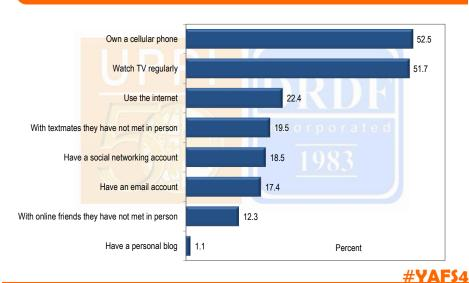




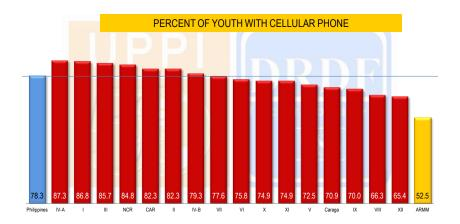
**#YAF\$4** 

Demographic Research & Development Foundation • University of the Philippines Population Institute

### Media usage among ARMM youth

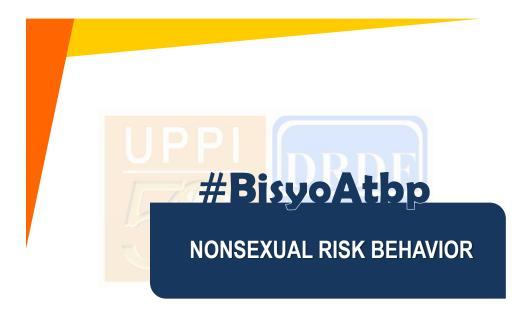


## Ownership of cellular phones among the youth is lowest in ARMM

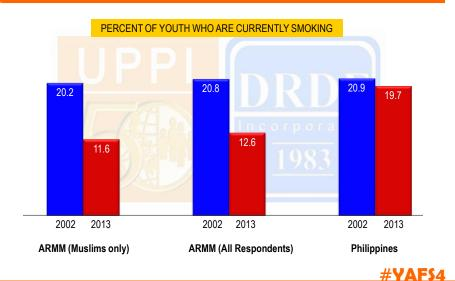


#YAF\$4

 $\textbf{Demographic Research \& Development Foundation} \bullet \textbf{ University of the Philippines Population Institute}$ 

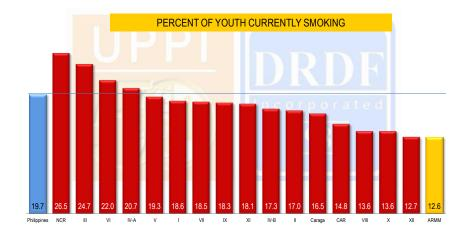






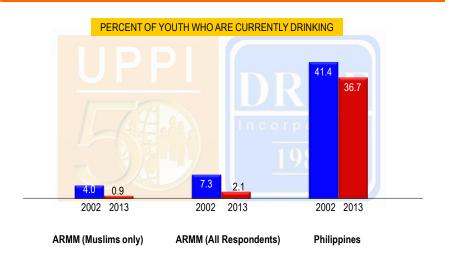
Demographic Research & Development Foundation • University of the Philippines Population Institute

# ARMM has the lowest proportion of currently smoking youth



Demographic Passarch & Davidonment Foundation & University of the Philippines Bonulation Institute

## Proportion of youth who are currently drinking has decreased

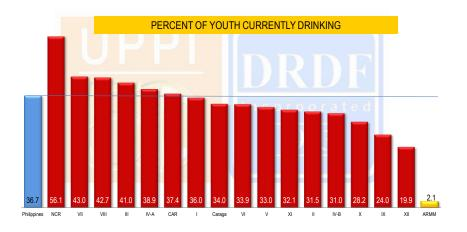


#YAF\$4

Demographic Research & Development Foundation 

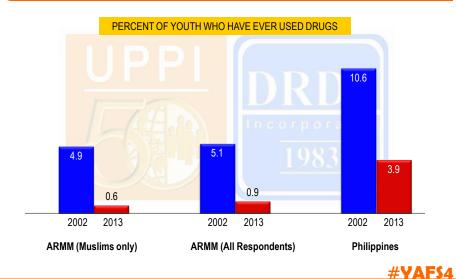
University of the Philippines Population Institute

# Proportion of currently drinking youth is lowest in ARMM



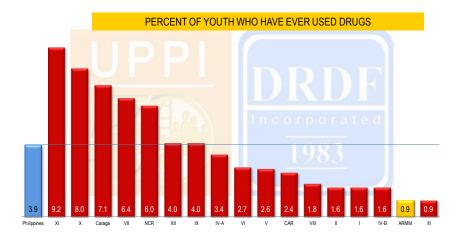
Demographic Research & Development Foundation & University of the Philippines Population Institute

## Proportion of youth who have ever used drugs has significantly declined



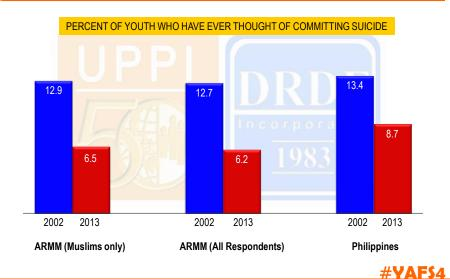
Demographic Research & Development Foundation • University of the Philippines Population Institute

# Proportion of ARMM youth who ever used drugs is lowest in the country



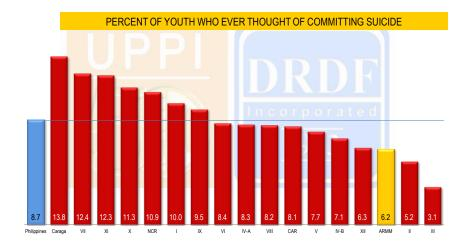
Damagraphic Research & Davidonment Foundation & University of the Philippines Population Institute

## Decline in the proportion of youth who have ever contemplated suicide



Demographic Research & Development Foundation ● University of the Philippines Population Institute

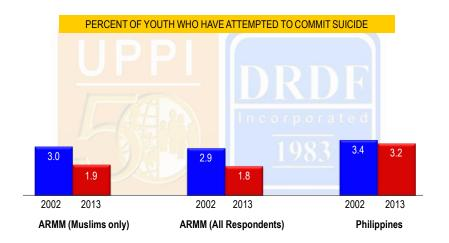
Proportion of ARMM youth who have contemplated suicide is the 3<sup>rd</sup> lowest in the country



Demographic Passarch 2. Development Foundation . University of the Phillippines Population Institute

University of the Philippines Population Institute (UPPI)
Demographic Research and Development Foundation, Inc. (DRDF)

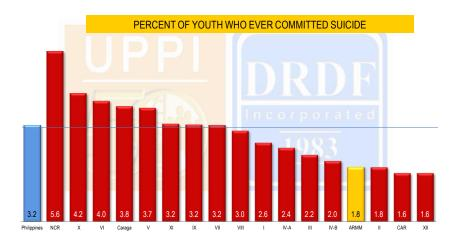
## Decline in the proportion of youth who have attempted suicide



#YAF\$4

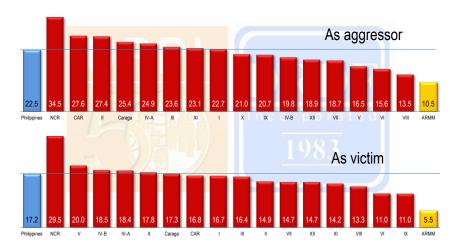
 $\textbf{Demographic Research \& Development Foundation} \bullet \textbf{ University of the Philippines Population Institute}$ 

# Proportion of ARMM youth who ever attempted suicide is the 2<sup>nd</sup> lowest in the country



**#YAF\$4** 

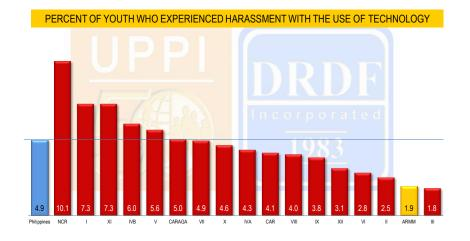
Proportions of ARMM youth who have been aggressors and victims of violence are both the lowest in the country



#YAF\$4

Demographic Research & Development Foundation • University of the Philippines Population Institute

ARMM has the 2<sup>nd</sup> lowest proportion of youth who have experienced technology-related harassment



**#YAFS4** 

## **SUMMARY**

### Background of ARMM youth

- Highest proportion of currently married; lowest proportion of living-in
- Proportion studying is 2<sup>nd</sup> lowest; proportion who are early school leavers are highest in the country
- Proportion of idle youth is highest in the country

#YAF\$4

Demographic Research & Development Foundation • University of the Philippines Population Institute

## **SUMMARY**

#### Media exposure of ARMM youth

- -Low use of new information technology
  - Lowest ownership of cellular phone (52.5%)
  - 22.4% use the internet
  - Less than one in five has an e-mail or a social networking account

**#YAF\$4** 

## **SUMMARY**

### Non-sexual risk behaviors of ARMM youth

- —% who are currently smoking, currently drinking, and have ever used drugs are the lowest in the country
- Low and declining % who ever contemplated and attempted suicide
- Proportions who have been aggressors and victims of violence are both the lowest in the country
- Proportion who have experienced harassment using technology is the 2<sup>nd</sup> lowest in the country

#YAF\$4



